MIMICS-Duo: Offline & Online Evaluation of Search Clarification

Leila Tavakoli RMIT University Australia leila.tavakoli@rmit.edu.au Johanne R. Trippas University of Melbourne Australia johanne.trippas@unimelb.edu.au Hamed Zamani University of Massachusetts Amherst United States zamani@cs.umass.edu

Falk Scholer RMIT University Australia falk.scholer@rmit.edu.au Mark Sanderson RMIT University Australia mark.sanderson@rmit.edu.au

ABSTRACT

Asking clarification questions is an active area of research; however, resources for training and evaluating search clarification methods are not sufficient. To address this issue, we describe MIMICS-Duo, a new freely available dataset of 306 search queries with multiple clarifications (a total of 1,034 query-clarification pairs). MIMICS-Duo contains fine-grained annotations on clarification questions and their candidate answers and enhances the existing MIMICS datasets by enabling multi-dimensional evaluation of search clarification methods, including online and offline evaluation. We conduct extensive analysis to demonstrate the relationship between offline and online search clarification datasets and outline several research directions enabled by MIMICS-Duo. We believe that this resource will help researchers better understand clarification in search.

CCS CONCEPTS

• Information systems \rightarrow Search interfaces.

KEYWORDS

Search clarification dataset, Online/Offline evaluation, Clarification selection

ACM Reference Format:

Leila Tavakoli, Johanne R. Trippas, Hamed Zamani, Falk Scholer, and Mark Sanderson. 2022. MIMICS-Duo: Offline & Online Evaluation of Search Clarification. In Proceedings of the 45th International ACM SIGIR Conference on Research and Development in Information Retrieval (SIGIR '22), July 11–15, 2022, Madrid, Spain. ACM, New York, NY, USA, 11 pages. https: //doi.org/10.1145/3477495.3531750

1 INTRODUCTION

Retrieving documents for ambiguous, faceted, incomplete, or complex queries can be improved by clarifying user information needs. Recent studies showed that clarification in search could introduce functional and emotional benefits for users [38] and the most common mixed-initiative interaction type in conversational systems is

SIGIR '22, July 11-15, 2022, Madrid, Spain

© 2022 Association for Computing Machinery.

ACM ISBN 978-1-4503-8732-3/22/07...\$15.00 https://doi.org/10.1145/3477495.3531750

 Image: Select one to refine your search
 Clarification question

 Image: Image:

Figure 1: A query and a clarification pane.

clarification [4, 41]. Advancing state of the art in generating, selecting, and presenting clarification questions is tightly coupled with developing effective evaluation methodologies and resources for their quantitative assessment. Examining existing public resources for search clarification demonstrated that they are not sufficient for a multi-dimensional evaluation of search clarification methods. This paper bridges this gap by introducing a new dataset, MIMICS-Duo,¹ that enables both online and offline evaluation of methods for clarification selection and generation. The queries in MIMICS-Duo are sampled from MIMICS-ClickExplore [39], a large-scale dataset for search clarification consisting of online signals, such as user engagement based on click-through rate (CTR). By conducting multi-dimensional manual annotation for over one thousand query-clarification pairs (i.e. overall quality labelling for panes and individual candidate answers, offline rating of panes and aspect labelling, MIMICS-Duo together with MIMICS-ClickExplore enables both online and offline evaluation of search clarification for over 300 search queries.

MIMICS-Duo can be used for training and evaluating many search clarification tasks: generating clarification questions; ranking clarification panes (Figure 1); re-ranking candidate answers; unbiased click models and user engagement prediction for clarification; and analyzing user interaction with search clarification.

This paper details existing resources and their limitations (Section 3) and the formation of MIMICS-Duo (Section 4). We analyze the properties of MIMICS-Duo (Section 5), which indicates that no relationship exists between CTR level as an indicator of clarification question engagement (online evaluation) and manual labels (offline evaluation). The MIMICS-Duo dataset helps us establish the relationships between different aspects of clarification panes which can be used for further improvement of generating and asking clarification models. Lastly, we discuss potential future research pathways (Section 6) and finish with conclusions (Section 7).

Permission to make digital or hard copies of all or part of this work for personal or classroom use is granted without fee provided that copies are not made or distributed for profit or commercial advantage and that copies bear this notice and the full citation on the first page. Copyrights for components of this work owned by others than ACM must be honored. Abstracting with credit is permitted. To copy otherwise, or republish, to post on servers or to redistribute to lists, requires prior specific permission and/or a fee. Request permissions from permissions@acm.org.

¹MIMICS-Duo is available at https://github.com/Leila-Ta/MIMICS-Duo

2 RELATED WORK AND RESOURCES

Clarification in Information Retrieval. Clarification questions are examined in several fields: dialogue systems [2, 10, 16], community question answering (CQA) [6, 18, 28, 32], conversational search systems [3, 10, 38, 42], and speech recognition [31]. Studies of clarification in conversational search can be divided into clarification question *generation* and *selection*.

For clarification question generation, Cao et al. [9] proposed a model which could produce questions with various levels of specificity. Zamani et al. [38] proposed supervised and reinforcement learning models for generating clarification questions in a search engine. Dhole [10] used an existing question generator and a sentence similarity model to generate discriminative questions to resolve intent ambiguity in dialogue systems. A challenge of generation is the possibility of different user intents, which makes generating one generic clarification question per context unsuccessful. To resolve this challenge, Zhang and Zhu [42] proposed a model that predicted keywords focusing on the specific aspects of the question and produced multiple keyword groups for generation diversity.

For clarification question selection, Rao [26] and Rao and Daumé III [27] built a neural network model for asking clarification questions. Asking clarification questions in open-domain information-seeking conversational systems was the focus of the study conducted by Aliannejadi et al. [3]. They proposed a neural question selection model capable of asking clarification questions that can address users' information needs. Zamani et al. [40] focused on learning representations for clarification questions from user interaction. The model showed successful performance on re-ranking automatically generated clarification questions for a given query.

For research datasets, we can divide resources into two main categories: COA clarification datasets and search clarification datasets. Among the clarification datasets in CQA, Rao [26] and Rao and Daumé III [27] extracted clarifications from three domains of askubuntu, unix and superuser. Braslavski et al. [6] used two Stack-Exchange sites of Home Improvements (DIY) and Arqade (GAMES) to build a clarification dataset. Xu et al. [36], Kumar et al. [17] and Tavakoli et al. [32] were other research groups that created their clarification datasets using CQA and KBQA (Knowledge-Based Question Answering). Some other researchers such as Rao and Daumé III [28], Zhang and Zhu [42], and Majumder et al. [21] investigated generating clarification question models on the Amazon Review dataset [23, 24]. However, CQA datasets are of limited use in the search clarification domain. The datasets record human interactions, while in a conversational search system, a human interacts with a machine. The nature of the query and the information need is also different in search clarification compared to a community forum (i.e., synchronous vs. asynchronous).

Aliannejadi et al. [3] collected a clarification question dataset through crowdsourcing named Qulac. It contains 200 queries from the TREC Web Track and human-generated clarification questions. Inspired by Qulac, Aliannejadi et al. [1, 2] crowdsourced new datasets to study clarification questions that were suitable for conversational settings and in open domain dialogues focusing on single and multi-turn conversations. We focus on MIMICS, the largest search clarification dataset extracted from web search query logs. MIMICS includes two subsets of user interactions with search clarification in a commercial search engine and a subset containing quality labels for clarification panes collected through manual annotation. Compared to other datasets, MIMICS contains realistic queries, is comprehensive and covers a wide range of clarification types and user interaction signals. Table 1 provides a comparison between available datasets and MIMICS-Duo which will be discussed further in Section 4.

Online and Offline Evaluations. Offline evaluations provide a low-cost methodology to predict the performance of models and insight into whether it is worth testing on the more expensive online evaluation. However, literature reviews show that there are substantial discrepancies between the offline and online performance of models [11, 14, 29, 43]. For instance, Beel et al. [5] found that results of offline and online evaluations of recommenders often contradict each other as offline evaluations normally ignore human factors. This was also highlighted by Yi et al. [37] that stated offline metrics can be misleading. In another study, Garcin et al. [14] investigated news recommenders and showed that in an offline setting, recommending popular stories is a winning strategy, but online, it was the poorest. On the other side, Zheng et al. [43] and later Garcin et al. [14] concluded that the click-through rate (CTR), an adopted and widely accepted metric in online evaluations, overestimates the impact of popular items. In fact, recommending items with higher CTR does not necessarily imply higher relevance of two items, and factors like item popularity, item serendipity or the placement/order of recommendations may also influence a user's click behaviour. Apart from potential factors mentioned here, Liu et al. [19] stated that the definition of satisfaction is rather subjective and different users may have different opinions in satisfaction judgement. Similarly, Mao et al. [22] looked at this problem from another angle and showed that relevance, as annotated by external assessors, may not necessarily mean usefulness and satisfaction appreciated by users. They showed that a measure based on usefulness had a better correlation with user satisfaction than relevance.

The literature review shows that although generating and asking clarification questions in search engines have advanced noticeably over the last few years, our lack of knowledge about online and offline evaluations in search clarification calls into question the models' performance, which makes the application of search clarification limited. Available clarification questions datasets are either created based on the user interaction signals such as click-through rate or collected through manual annotation. Therefore, a clear relationship between online and offline evaluations cannot be established. This is the missing link that the MIMICS dataset, as the largest and the most realistic search clarification data collection, cannot yet address, although inspired by several other studies [15, 20, 30, 34]. We aim to resolve this shortcoming in search clarification by introducing MIMICS-Duo, a balanced dataset that benefits from user interaction signals while providing insightful information about the characteristics of clarification questions.

3 MOTIVATION

Methods for generating and selecting conversational search clarification questions [3, 38, 40, 41], have been assessed using either

Dataset Type	CQA ¹	Search Clarification					
Dataset Name	ClarQ,	Qulac	MIMICS	MIMICS-Duo			
Source	StackExchange, Amazon,	TREC Web Track	Search Engine	Search Engine			
# Queries	various (37K - 2M)	198	450K	306			
Clarification Type	Post and comment	Human generated	Machine Generated	Machine Generated			
Evaluation Method	Offline	Offline	Online or Offline	Online & Offline			
Overlap between online & offline	Null	Null	106 query-clarification pair	1,034 query-clarification pair			

Table 1: Statistics of the clarification datasets.

¹ Braslavski et al. [6], Rao [26], Rao and Daumé III [27], Tavakoli et al. [32], Xu et al. [36]

online or offline evaluations, while the differences between the two evaluation methods have been overlooked. Progress in this important research topic relies on thorough experimentation by considering both online and offline evaluation methodologies. We conduct a series of preliminary experiments on the existing MIM-ICS dataset [39], to illustrate the limitations of MIMICS, such as a very low overlap between its online and offline components, that prevent researchers from performing comprehensive analysis.

3.1 Clarification Selection

As a case study for highlighting the differences between online and offline evaluation, we focus on the task of clarification re-ranking or selection [3, 18, 25, 27, 40], i.e. aiming to improve the quality of which clarification from among a set of options is presented. Using a wide range of ranking models, we demonstrate their behaviour in offline versus online evaluation setups.

3.1.1 Data Collection and Pre-Processing. We use the MIMICS dataset [39], which consists of three subsets:

MIMICS-Click: Includes over 400,000 unique queries, their associated clarification panes, and the corresponding aggregated user interaction signals. Each data point in MIMICS-Click includes a query-clarification pair, an impression level (low, medium, or high), an engagement level (i.e., an integer between 0 to 10 presenting the level of total engagement received by users in terms of click-through rate), and the conditional click probability for each individual candidate answer.

MIMICS-ClickExplore: Includes over 60,000 unique queries. Each query is associated with multiple clarification panes in addition to the user interaction signals, similar to MIMICS-Click.

MIMICS-Manual: Includes over 2,000 unique search queries with multiple clarification panes, landing results pages and manually annotated quality labels (2 Good, 1 Fair, or 0 Bad) based on fluency, grammar, and clarification accuracy.

We focus on MIMICS-ClickExplore and MIMICS-Manual as they include multiple clarification panes per query. MIMICS-ClickExplore can be seen as a dataset for online evaluation because it contains signals based on user engagement with *Bing* clarification panes. However, MIMICS-Manual contains manual expert annotations for clarification quality, and it follows the traditional approach for offline evaluation.

In MIMICS-ClickExplore, there are a few identical queryclarification pairs with different impression or engagement levels. In these cases, we randomly retain one clarification pane and discard the rest. As a result of this process, 708 queries are left with only one clarification pane that cannot be used for the re-ranking task. Therefore, we skip these queries in our experiments. We also remove queries with the clarification panes that received the same engagement level since re-ranking these clarification panes has no difference. This pre-processing leaves 61,222 unique queries from MIMICS-ClickExplore.

For MIMICS-Manual, we consider the overall quality label for each clarification pane. The majority of queries in this dataset have only one clarification pane, or all their clarification panes receive the same quality score. Consequently, this dataset only contains 66 queries useful for the clarification re-ranking (selection) task, a major limitation of MIMICS-Manual.

3.1.2 Task Formulation and Experimental Setup. To investigate the relationship between online and offline evaluation in search clarification, we conduct experiments using learning to rank (LTR) models for re-ranking clarification panes in response to each query, including *MART* [13], *RankNet* [8], *RankBoost* [12], *Coordinate Ascent* [33], *LambdaMart* [35], and *RandomForests* [7]. We use five-fold cross-validation in our experiments. An extensive set of features and their combinations are explored – 110 features in total, grouped into five categories as shown in Table 2. The features are linearly normalized based on their min/max values. The code for extracting these features and their descriptions are available on GitHub².

Since users typically are only shown one clarification pane; thus, we use P@1 and mean reciprocal rank (MRR) for evaluation. MRR is calculated by the position of the top-rated document, here clarification pane, according to the engagement level or quality, depending on the dataset being used for evaluation. Clarification pane labels are decided based on engagement levels (on MIMICS-ClickExplore) or overall option quality (on MIMICS-Manual).

3.1.3 Experimental Results. In our first set of experiments, we train LTR models on MIMICS-ClickExplore and evaluate them on both MIMICS-ClickExplore and MIMICS-Manual. According to the results shown in Table 3, the performance of the different models on the MIMICS-Manual dataset varies substantially across models (in terms of both P@1 and MRR), while this is not the case for MIMICS-ClickExplore. On MIMICS-ClickExplore, RankBoost and Coordinate Ascent perform similarly, while there is a substantial difference between their performance on MIMICS-Manual. On the other hand, RandomForests performs better than Coordinate Ascent on MIMICS-Manual, which is not the case on MIMICS-ClickExplore. We carried out a t-test between the model effectiveness scores on the ClickExplore and Manual collections, respectively, with a threshold of p < 0.05 to determine significance. For ClickExplore,

²https://github.com/Leila-Ta/Clarification-LTR-Features

Feature	Input 1	Input 2	# of Features
- TF-IDF using Cosine Similarity - BM25 Similarity - Overall Term-Matching	Query Document Title	Clarification pane	18
	Related search Video title Video description Snippet	Clarification question + Candidate answer # [1,, 5]	18@5: 90
Number of candidate answers for each clarification question	Not applicable	Not applicable	1
Is a clarification question a question or a statement?	Question: 1 Statement: 0	Not applicable	1

Table 2: LTR features and feeding inputs.

11 of 15 pairwise tests show significant differences for P@1; and 8 of 15 pairwise tests show significant differences for MRR. Similar issues arise when the models are trained on MIMICS-Manual and then evaluated on the MIMICS-ClickExplore and MIMICS-Manual datasets, as shown in Table 4. For example, RankNet performs relatively well on MIMICS-ClickExplore. The number of significant pairwise differences also shows variations, with 2 of 6 for P@1 on ClickExplore and Manual and two versus 1 for MRR on ClickExplore and Manual, respectively, when the training dataset changed for a model. Overall, both the specific system performance rankings and the sensitivity of the two collections differ.

Differences between using the online and offline datasets are further highlighted when examining the weight of each feature learned by an LTR model from each dataset. We focus on Rank-Boost, which has produced the best overall performance in several cases. Similar observations hold for the top features selected by other models as well. Table 5 shows the top 10 features with the highest weights according to RankBoost when it was trained on the MIMICS-ClickExplore and MIMICS-Manual datasets, respectively. It is striking that only two out of ten features are shared across the datasets, suggesting that RankBoost learned substantially different ranking functions from MIMICS-ClickExplore and MIMICS-Manual, even though the available features were the same.

Table 3: Performance of LTR models trained on MIMICS-ClickExplore for clarification selection (re-ranking), significance test results are explained in the text.

Model	P@	1	MRR		
Testing Dataset	ClickExp. Manua		ClickExp.	Manual	
MART	0.415	0.394	0.667	0.697	
RankNet	0.417	0.409	0.668	0.705	
RankBoost	0.444	0.606	0.683	0.803	
Coordinate Ascent	0.444	0.424	0.683	0.712	
LambdaMART	0.424	0.561	0.671	0.780	
RandomForests	0.417	0.455	0.667	0.727	

3.2 Limitations of Existing Resources

Through the task of clarification selection, we demonstrated that existing resources are not sufficient for a full exploration of online versus offline evaluation in search clarification. To the best of our knowledge, MIMICS is the only data collection that provides both

Table 4: Performance of LTR models trained on MIMICS-Manual for clarification selection (re-ranking), significance test results are explained in the text.

Model	P@	1	MRR		
Testing Dataset	ClickExp.	Manual	ClickExp.	Manual	
MART	0.425	0.485	0.673	0.742	
RankNet	0.404	0.530	0.660	0.765	
RankBoost	0.425	0.439	0.672	0.720	
Coordinate Ascent	0.420	0.424	0.669	0.712	
LambdaMART	0.411	0.439	0.664	0.720	
RandomForests	0.417	0.561	0.667	0.780	

online and offline signals for evaluating search clarification and has enabled substantial advances in this space; however, its limitations are a barrier to advancing other investigations into search clarification. In particular, the nature of these datasets might have contributed to the different behaviours observed in the reported experiments. MIMICS-ClickExplore contains over 60K queries, while MIMICS-Manual contains only 66 unique queries, usable for comparison. The number of available clarification panes per query is also very different in the two datasets, and more importantly, the diversity of the quality labels provided in MIMICS-Manual is low. However, these are not just the only limitations. A close look at both datasets shows that there are only 106 query-clarification pairs shared between MIMICS-Manual and MIMICS-ClickExplore. This includes tied query-clarification pairs that have the same engagement level, and we removed them from our experiment. Therefore, drawing robust conclusions about the impact of online and offline evaluations in search clarification is not possible using available datasets as there are not many query-clarification pairs that have both online and offline information. Therefore, developing a dataset that enables researchers to perform thorough online and offline evaluations is highly important and motivated us to create the MIMICS-Duo dataset.

4 METHODOLOGY

To create MIMICS-Duo that overcomes the shortcoming of the current search clarification datasets, we conducted online experiments³

³Reviewed and approved according to Anonymous University IRB procedures for research involving human subjects.

Table 5: The top 10 features with the highest weight learned by RankBoost from MIMICS-ClickExplore and MIMICS-Manual.

Training on MIMICS-ClickExplore (online)	Training on MIMICS-Manual (offline)				
BM25 (Query, Clarification Question + Option2)	CosinSimilarity_TF-IDF (Query, Clarification Question + Option1)				
BM25 (Query, Clarification Question + Option1)	BM25 (Query, Clarification Question + Option4)				
CosinSimilarity_TF-IDF (Query, Clarification Question + Option2)	BM25 (Query, Clarification Question + Option5)				
CosinSimilarity_TF-IDF (Query, Clarification Question + Option1)	BM25 (Related Search, Clarification Question + Option5)				
The clarification is a Statement or a Question	BM25 (Clarification Pane, Query)				
BM25 (Clarification Pane, Query)	BM25 (Query, Clarification Question + Option3)				
CosineSimilarity_TF-IDF (Clarification Pane, Query)	BM25 (Video Title, Clarification Question + Option5)				
Overall Matching Terms (Clarification Pane, Query)	CosineSimilarity_TF-IDF (Video Title, Clarification Question + Option4)				
Overall Matching Terms (Snippet, Clarification Question + Option1)	Overall Matching Terms (Related Search, Clarification Question + Option5)				
BM25 (Video Description, Clarification Question + Option2)	BM25 (Video Title, Clarification Question + Option1)				

through Human Intelligence Tasks (HIT) on Amazon Mechanical Turk⁴ (AMT) and Qualtrics⁵ to gather labels.

4.1 Data Sampling from MIMICS-ClickExplore

The over-arching aim was to create a comprehensive dataset that can be used for generating clarification questions and re-ranking multiple clarification panes for a given query. We used the MIMICS-ClickExplore dataset that contains the corresponding aggregated user interaction signals (i.e., impression level, engagement level, and conditional click probability) for queries with multiple clarification panes. As the first selection criterion, we discarded the queries that had two clarification panes, as they are not good candidates for ranking clarification panes and are not helpful for establishing any relationship between online and offline evaluations. The query length (number of words in each query) in this dataset varied between 1 and 9. To create a new diverse search clarification dataset, we divided the queries and related clarification panes into nine subclasses based on the query length. Next, we subdivided all queries in each bin of query length based on the highest engagement level obtained by one of the associated clarification panes. After the data pre-processing, described in Subsection 3.1.1, every query had one clarification pane that had the highest engagement level compared to other panes in the set, and this highest level varied between 1 to 10 (e.g. if the highest engagement level of a clarification pane was one, then the engagement level of others for a given query was zero). Finally, we created the MIMICS-Duo dataset that contained almost 11% from each query length bin and 10% from each engagement level bin, depending on availability. Also, wherever was possible, we selected query-clarification pairs that had different impression levels. This process led to a collection of 306 queries with at least three clarification panes (1,034 query-clarification pairs) that had diversity in query length and engagement level. This dataset has the same format as the MIMICS dataset for simplicity in any analyses and comparisons in the future. The statistics of MIMICS-Duo dataset are presented in Table 6. In order to have a representative dataset, we attempted to select queries with the highest diversity in terms of engagement level, impression level, options and number of options in their clarification panes.

⁴https://www.mturk.com

⁵https://www.qualtrics.com

Table 6: Statistics of MIMICS-Duo dataset.

Number of queries	306
Number of query-clarification pair	1,034
Number of clarification per query	$3.38 {\pm} 0.68$
Min & max clarifications per query	3 & 8
Number of candidate answer	3.59 ± 1.2
Min & max number of candidate answers	2 & 5

4.2 Task Design

We designed three tasks to collect judgements from AMT workers on clarification panes related to queries and search engine results pages. We then analysed the correlation between collected labels and the engagement level of clarification questions and the clickthrough rate of candidate answers. The tasks were designed to capture overall clarification pane preference and their quality and characteristics. Figure 2 shows an overview of the three tasks in this study.

Since the entire process was conducted online, it was necessary to prepare the instruction of each task in plain English, which was fully digestible for any worker with any level of education, and avoid academic and, in particular, information retrieval terms. We provided the required information about the survey's aim, steps that needed to be taken, and the number of questions.

AMT workers were redirected to Qualtrics to complete the tasks. This was to ensure we created a professional and user-friendly interface for the tasks. Each task had five components (*i*) the informed consent including IRB approval number and participant information sheet, (*ii*) the instruction, (*iii*) the survey body (i.e., the task itself), (*iv*) a feedback page, and (v) a completion code generator on the last page.

4.2.1 **Task 1 (Offline Rating): Clarification panes preferences.** We provided workers with a query and its top eight retrieved document summaries provided in MIMICS-ClickExplore. Workers were then presented with multiple (varied between 3 to 8 depending on the query) clarification panes for that query and asked to rate them using a 5-star rating. We aimed to simulate online user clicks in our task by showing all generated clarification panes for a given query at once. So the workers could rate them based on their preferences.

Finally, this included an attention check: before the workers were asked to rate the clarification panes, we showed them all clarification panes and asked them to write down the number of clarification panes that had been generated for the given query. If a worker gave an invalid answer, their HIT was rejected, and the worker was blocked from completing further HITs. In total, 306 queries with multiple clarification panes (306 HITs) were launched on AMT.

4.2.2 Task 2 (Quality Labelling): Overall quality of clarification pane (i.e., clarification questions and their candidate answers). Workers were shown a query and its top eight retrieved document summaries provided in the MIMICS-ClickExplore dataset. A single clarification pane was shown to workers, and they were asked to rate the overall quality of that clarification pane, as well as its individual candidate answers. This task was analogous to the ratings made in the MIMICS-Manual dataset, however, recall that the overlap of those queries with MIMICS-ClickExplore was insufficient to enable meaningful exploration of the relationship between user engagement and the quality of clarification panes. In our annotation process, a clarification question or a candidate answer was assessed on a 5-level rating scale (1 (very bad), 2 (bad), 3 (fair), 4 (good), and 5 (very good)). Similar to Task 1, This task also had two attention check questions to ensure a high level of quality for each HIT. In total, 1,034 query-clarification pairs (1,034 HITs) were launched on AMT.

4.2.3 Task 3 (Aspect Labelling): Specific quality measures of clarification panes. Workers were again provided with a query and its top eight retrieved document summaries, together with a single clarification pane and asked to judge the Coverage, Diversity, Understandably, and Candidate Answer Order of the clarification pane. While the MIMICS-ClickExplore dataset showed that all clarification panes generated for a given query did not receive the same user engagement level, it doesn't provide information to explore the characteristics that may lead to these differences. To address this critical question, we carried out Aspect Labelling. Since the Bing search engine generated clarification panes in a multi-choice question format and not in full sentences, we wanted to investigate whether the clarification pane was understandable and whether the presented candidate answers were diverse enough and covered all possible query intents or not. Also, we wanted to explore whether the order of the candidate answers was important or not. The overall goal was to gather data about key characteristics of clarification panes, support research into their relationship with engagement levels, and be able to generate more engaging clarification panes. The findings can also support the re-ranking clarification panes. Workers rated each aspect on a 5-level scale: strongly disagree, somewhat disagree, neither agree nor disagree, somewhat agree and strongly agree to answer the following questions, based on seeing the query and the top eight retrieved documents:

- (1) Does the clarification pane have a high coverage for the given query?
- (2) Does the clarification pane have a high diversity for the given query?
- (3) Is the clarification pane understandable for the given query?
- (4) Does the clarification pane have the correct order for the given query?

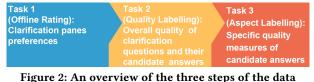


Figure 2: An overview of the three steps of the data collection.

To ensure that the workers understood the definition of each aspect, we presented them with a descriptive example for each question, showing clarification panes with high and low coverage, high and low diversity, understandable and non-understandable clarification panes, and with and without correct orders⁶. The feedback obtained from workers during both pilot runs and the main surveys confirmed that the task and examples were clear enough to make the justification easy for them. This task also had two gold questions, described in more detail below, to keep the quality of the collected data as high as possible. In total, 1,034 query-clarification pair (1,034 HITs) were launched on AMT.

4.3 Pilot Tasks

We launched two series of AMT pilot surveys, containing 9 HITs for Task *Offline Rating*, 32 HITs for Tasks *Quality Labelling*, and 32 HITs for Task *Aspect Labelling*. These pilots enabled us to analyse the flow of the tasks, estimate the required time to finish each task, collect the workers' feedback, check the quality of collected data, and revise the tasks if needed. For instance, we optimised the layout, task examples, and attention check questions (gold questions) with the aim of high validity throughout the tasks, which led to a high success rate of 89%, 91% and 100% for *Offline Rating*, *Quality Labelling* and *Aspect Labelling*, respectively, at the end of the second pilot survey.

4.4 Quality Assurance and Attention Measures

We embedded four quality assurance and attention measures in the task. First, to ensure workers paid attention to the different aspects of the query and the document summaries, we showed eight relevant summaries and one irrelevant summary. Workers were then asked to identify the irrelevant document summary, which was placed in a random rank position for each task. This first check provided both an attention measure (i.e., workers were forced to inspect all summaries) and a gold question (i.e., a question with a pre-defined answer). Second, we randomly inserted a second gold question from a pool of 15 pre-defined questions (e.g., What is 2+2? Please choose five from the choices below.). Third, we incorporated a robot detection step (CAPTCHA⁷) in each task. Lastly, workers were provided with a randomly generated code at the end of the task, which they were asked to submit to AMT as a final quality check. Answers of workers who did not pass these gold questions were removed and are not included in the final dataset. Furthermore, workers who failed the checks were also blocked from completing further tasks.

 $^{^6{\}rm The}$ full instructions and examples presented to participants are available at https://github.com/Leila-Ta/MIMICS-Duo

⁷CAPTCHA (Completely Automated Public Turing test to tell Computers and Humans Apart) is a type of security measure known as challenge-response authentication.

We performed regular quality checks throughout the data collection process to ensure high-quality data, and after collecting the data, we manually checked 10% of submitted HITs per task as a final quality assurance check. If we observed any invalid submissions, we removed those submissions, prevented the workers from completing subsequent tasks, and opened the HITs to the different workers. The rigorous task design and continuous quality checks of submitted HITs helped us collect high-quality labels.

4.5 Crowdsourcing

This study was carried out using the AMT crowdsourcing platform between 27 January 2022 and 16 February 2022. Workers with the following qualifications were able to participate in the study:

- Only participants located in Australia, Canada, Ireland, New Zeland, the United Kingdom and the United States with a HIT approval rate of 95% or higher and a minimum of 5,000 previously approved HITs were allowed to participate in order to maximise the survey success rate and the likelihood that users were native English speakers or had a high level of English.
- Users could only participate once in each task.
- All three tasks were launched at different times and days to maximise the diversity of the participants.
- Based on experience from the pilot tasks, the hits conducted by participants who took less than 90 seconds to complete the full task were labelled as low quality and removed from the dataset, and the workers were not eligible for future tasks.

Each HIT was assigned to at least three different AMT workers. Depending on the task, the workers were paid 0.45, 0.72 and 0.95 USD per HIT for *Offline Rating*, *Quality Labelling* and *Aspect Labelling*, respectively. The collection of this dataset cost 9,880 USD. For each labelling task, we used majority voting to aggregate the annotation. In case of disagreements, the HIT was opened again to more workers until a final majority vote label could be assigned. The mean agreement was 73.44%, 74.36% and 76.63% for *Offline Rating*, *Quality Labelling* and *Aspect Labelling*.

5 DATA ANALYSIS

This section analyses the dataset for relationships between user engagement level and clarification pane characteristics.

5.1 Online Ranking vs. Offline Rating

In the task *Offline Rating*, we showed all clarification panes for a given query to the workers and asked them to rate each pane considering other panes to simulate online click behaviour as a first step in comparing online and offline evaluations. We then ranked the clarification panes for each query based on these ratings. We also ranked clarification panes based on overall quality labels collected from workers in task *Quality Labelling*. To provide a third comparison point for analysis, we also generated a random ranking. Finally, we also consider a "worst case" ranking by reversing the ideal ranked list based on the engagement level provided by MIMICS-ClickExplore (i.e., for instance, given a query, clarification panes *A*, *B* and *C* were ranked 1, 2 and 3 based on the engagement level (ideal ranked list) when we reversed the engagement levels, clarification panes *C*, *B* and *A* were ranked 1, 2 and 3). We then compared the ranked lists with our ideal ranked list, which was based on the engagement level using P@1 and MRR metrics.

No matter what evaluation metric was used (e.g., engagement level, quality label or offline rating), there were queries that had two or more clarification panes with the highest rank (tied with highest rank clarification panes). To eliminate the impact of tied clarification panes from the calculation of P@1 and MRR (as the clarification panes with the highest rank had to be selected randomly in case of tied panes), we removed those queries and related clarification panes from the dataset. Removing the tied clarification panes with the highest rank in the quality labelling and Offline Ranking collections left the dataset with 139 queries and 465 queryclarification pairs and left the dataset with 152 queries and 500 query-clarification pairs, respectively.

The results in Table 7 show that on the dataset with ties, offline rating or quality labelling cannot represent online ranking. In fact, it is evident that there is no agreement between the overall quality of clarification panes or even the offline rating of multiple clarification panes generated for given queries and the engagement level collected in MIMICS-ClickExplore based on the CTR. However, this table shows that our Offline Rating and Quality Labelling tasks had a noticeable agreement, although they have been done by different AMT workers. When we repeated the experiment on the dataset without any ties, we found out that the performance of offline rankings improved contrary to quality labelling, which means in terms of comparing online and offline re-ranking multiple clarification panes for a given query, Offline Rating approach seems to be a better methodology. This was expected as in the Offline Rating task, we showed the workers all generated clarification panes for a given query at once, and they had this opportunity to rate them based on their preferences.

Table 7: Comparing ranking clarification panes for given queries based on offline rating, overall quality labels, random ranking and worst possible case with the ranked clarification panes based on the engagement level (ideal ranking) with and without ties.

		nighest panes	Non-tied highest rank panes			
Ranking Method	P@1 MRR		P@1		MRR	
Offline Rating Quality Labelling	0.382 0.363	0.604 0.599	0.382 0.273		0.637 0.576	
Random Ranker ¹ σ	0.332 0.026	0.576 0.015	0.309 ² 0.038	0.306^3 0.024	0.586^2 0.041	0.581 ³ 0.025
Worst Possible Case ⁴	0.0	0.437	0.0		0.307	

¹ Random Ranker was repeated 1000 times and the mean values were reported.

² Random Ranker on the Offline Rating collection.

³ Random Ranker on the Quality Labelling collection.

⁴ There are different number of queries with different number of clarification panes (in the range of 3 to 8) in MIMICS-Duo.

5.2 Quality Labelling

The distribution of the quality labels for clarification panes (overall quality of clarification questions and their answers) and the quality labels of the individual candidate answers are shown in Table 8.

The number label assigned to each candidate answer is an index of its position within the clarification pane, counting from left to right, as shown in Figure 1. The results show that around 77% of clarification panes had *Good* or *Very Good* ratings. This means the majority of generated clarification panes for the given queries were relevant and satisfactory. We can also understand that although the quality of the majority of candidate answers was *Good* or *Very Good*, the mean quality rating of the candidate answers decreases from left to right across the clarification panes (i.e., with an increase in the position index of candidate answers).

To investigate the impact of the quality of candidate answers on the overall quality of clarification panes, we calculated the mean value of quality labels given to candidate answers of a clarification pane by the workers for every clarification pane. We found out that there was a strong correlation between the quality of candidate answers and the overall quality of clarification panes regardless of the number of candidate answers (r=0.708).

The distribution of the overall quality of clarification panes is shown for every engagement level bin (0 to 10) in Figure 3. We can see that regardless of the engagement level, almost 75% of clarification panes had Good or Very Good overall quality, and more than 96% of clarification panes had Fair or a higher quality label. This is a signal that a simple CTR as an indicator of user interaction with the clarification pane is not a strong metric to evaluate the performance of generating or asking clarification questions in search engines. This figure also indicates that generating high-quality clarification panes does not necessarily lead to more user engagement. Users showed that they could sometimes be reluctant to get engaged with high-quality clarifications, and they may also be engaged with poor quality ones. Therefore, it appears that click-through information can be noisy and biased and does not necessarily reflect the user's perception of information quality and therefore needs to be used carefully alongside other evaluation methods.

We also compared the quality labels of candidate answers with the click-through rate probability of candidate answers. While no correlation was found between offline answer labelling and online interaction (ρ =0.032), if we ranked the candidate answers based on their quality labels and click-through rate probability (ideal ranking), P@1 and MRR were calculated at 0.338 and 0.597, respectively.

 Table 8: Distribution of the quality label of clarification panes

 and their candidate answers.

	Stati	istics		Labels ¹ (%)				
Criterion	μ	σ^2	1	2	3	4	5	
Clarification Pane	3.95	0.58	0.39	3.19	19.44	54.55	22.44	
Candidate Ans. #1	4.12	0.83	1.16	3.48	19.05	35.11	41.20	
Candidate Ans. #2	4.01	0.81	0.77	5.13	19.92	40.33	33.85	
Candidate Ans. #3	3.93	0.84	0.78	5.09	25.59	37.60	30.94	
Candidate Ans. #4	3.88	0.9	1.33	4.75	29.47	33.46	30.99	
Candidate Ans. #5	3.89	0.94	1.15	7.45	24.07	36.39	30.95	

¹ Label meaning: 1 (Very Bad), 2 (Bad), 3 (Fair), 4 (Good), 5 (Very Good).

5.3 Aspect Labelling

To support the investigation of the relationship between the characteristics of clarification panes and engagement level, overall quality and offline rating of clarification panes, we carried out the *Aspect*

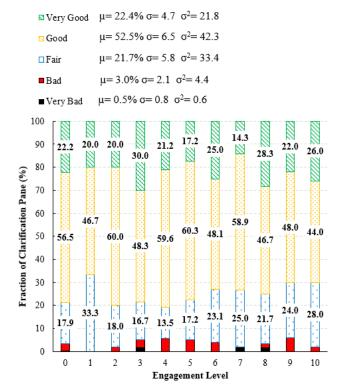


Figure 3: Quality label vs. engagement level.

Labelling task. Four aspects – Coverage, Diversity, Understandability and Candidate Answer Order – were evaluated. Table 9 shows the distribution of characteristic labels of clarification panes. It is evident that apart from the Candidate Answer Order, the majority of clarification panes had high Coverage, Diversity and Understandability, with the trend being strongest for Understandability. More than 40 percent of AMT workers chose the "neither agree nor disagree" response with respect to the candidate answer order aspect: here they were asked to rate whether the candidate answers for a given query were in the correct order or not (i.e. in importance order, from left to right). It appears that workers were mostly undecided regarding this aspect.

In another analysis, we classified the clarification panes into five categories based on their overall quality labels (Very Bad, Bad, Fair, Good and Very Good) and investigated the contribution of each aspect to the overall quality by calculating the mean value for each aspect in each category, shown in Figure 4. We can see the more a clarification pane had higher *Coverage* and was more *Understandable*, the higher overall quality was achieved. We can also see *Diversity* had the second place as the influential factor and *Candidate Answer Order* as mentioned, had no clear impact.

The correlations between all online and offline annotations are shown in Table 10. It is evident that the engagement level collected in MIMICS-ClickExplore (online evaluation) had no correlation with any offline measure, while different correlations can be easily found between offline measures. For example, there is a medium correlation between coverage and diversity, as expected, and overall quality or offline ranking has a higher correlation with *Coverage*

 Table 9: Distribution of the characteristics label of clarification panes.

	Statistics		Labels ¹ (%)				
Criterion	μ	σ^2	1	2	3	4	5
Coverage	3.78	1.18	3.00	14.02	12.19	43.23	27.56
Diversity	3.74	1.15	1.45	16.73	15.09	40.14	26.60
Understand.	4.61	0.53	0.39	2.13	6.09	18.67	72.73
Can. Ans. Order	3.43	0.87	1.55	12.86	40.23	31.62	13.73

¹ Label meaning: 1 (Strongly disagree), 2 (Somewhat disagree), 3 (Neither agree nor disagree), 4 (Somewhat agree), 5 (Strongly agree).

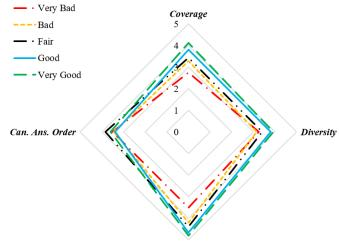
compared to *Diversity* and *Understandability*. While the correlation between candidate answer order and other offline measures is very weak, the number of candidate answers also has a higher correlation with coverage and diversity compared to no correlation with understandability. This is expected as a multi-choice clarification pane can only get high coverage or diversity when the number of candidate answers is high.

In another analysis shown in Table 11, we ranked clarification panes based on the Diversity, Understandability and Candidate Answer Order and compared the result with the ideal ranked lists based on the engagement level, quality labels and offline rating. In the first two columns, the ideal ranking is based on the online engagement level. We can see that ranking clarification panes based on the Understandability showed relatively higher performance compared to other aspects and even compared to ranking based on the overall quality labels (Table 7). We see the same trend when the ideal ranking is based on the offline quality labels, but when the ideal ranking is based on the offline rating, then ranking based on the Coverage shows the highest performance. Comparing the ranking approaches with random ranking shows that aspect ranking performed much better than random ranker when the ideal list was based on the engagement level or offline rating. However, surprisingly, random ranking outperformed all ranking approaches when the ideal ranked list was based on offline quality labels. This is another signal that offline and online evaluations on the same dataset lead to different results in search clarification.

6 RESEARCH ENABLED BY MIMICS-DUO

In this section, we introduce the research problems in search clarification that can be addressed using the new MIMICS-Duo dataset. **Offline and Online Evaluation:** A key research task in search clarification is generating and asking clarification questions in information seeking problems, especially conversational search. Since MIMICS-Duo has a large query overlap with MIMICS-ClickExplore, it enables researchers and practitioners to conduct a detailed analysis of clarification selection and generation models from both online (real users) and offline (annotators) perspectives. Therefore, MIMICS-Duo complements the existing datasets for search clarification and will significantly impact the progress in this area of research.

User Engagement and Clarification Quality: The manual labelling of clarification panes includes information about the *coverage, diversity, understandability* of clarification panes and the *importance order* of candidate answers. This information helps the researchers to study the characteristics of clarification panes that impact user engagement.



Understandability

Figure 4: Mean values of different aspect labels for clarification panes with various overall quality.

Clarification Click Models: MIMICS-Duo contains several queryclarification pairs for a given query whose only differences are in the order of candidate answers. This information, in addition to manual annotation about the importance order of candidate answers, enables further study on training and evaluating click models for answer ranking in search clarification.

7 CONCLUSIONS

We introduced MIMICS-Duo, a search clarification data collection containing both online and offline evaluations. MIMICS-Duo was designed to work with the existing MIMICS-ClickExplore dataset and contains 306 unique queries with multiple clarification panes (1,034 query-clarification pairs) with interactions of real users, collected from the *Bing* search logs and graded quality labels including multiple clarification panes rating, overall quality labelling for clarification panes and their individual candidate answers and labels for different aspects of clarification panes.

Comparing online and offline evaluation is an understudied area, including in the context of search clarification. However, available search clarification datasets are either created using online user interaction signals (click-through rate) or manual annotation of quality, and there is no dataset that covers both sides. This motivated us to create the MIMICS-Duo dataset, to help bridge the gap between available search clarification datasets. This dataset was created through fine-tuned crowdsourcing, and extensive quality assurance and attention measures were considered to ensure the accuracy of the collected labels.

We analysed the relationship between the engagement level and overall quality of clarification panes and their candidate answers and investigated the characteristics of clarification panes and their impacts on the quality of clarification panes. The analysis demonstrated that the click-through rate as a signal of user engagement with clarification panes has no correlation with any offline evaluations, including the overall quality of clarification panes or offline rating. This highlights the importance of the evaluation

Table 10: Correlations between online and offline measures.

	Coverage	Diversity	Understandability	Can. Ans. Order	Quality Labelling	Eng. Level	Offline Rating	# of Can. Ans.
Coverage	NA	0.421	0.313	0.178	0.227	-0.061	0.273	0.306
Diversity		NA	0.260	0.117	0.176	-0.029	0.245	0.269
Understandability			NA	0.159	0.226	0.034	0.227	0.055
Can. Ans. Order				NA	0.064	0.003	0.044	-0.178
Quality Labelling					NA	-0.032	0.225	0.165
Eng. Level						NA	-0.001	-0.079
Offline Rating							NA	0.262
# of Ans.								NA

Table 11: Re-ranking clarification panes using aspect labels when ideal ranking is based on engagement level, quality label or offline rating.

	Eng. Level		Quality	y Labelling	Offline Rating ¹		
Ranking Method	P@1	MRR	P@1	MRR	P@1	MRR	
Coverage	0.333	0.581	0.317	0.589	0.369	0.625	
Diversity	0.340	0.583	0.297	0.588	0.366	0.626	
Understandability	0.376	0.601	0.340	0.608	0.350	0.613	
Can. Ans. Order	0.314	0.565	0.343	0.604	0.323	0.584	
Random Ranker	0.307	0.561	0.356	0.614	0.268	0.558	

¹ Sig. dif. between coverage and random ranker, diversity and random ranker and understandability and randomranke.

measures used in search clarification. Although MIMICS-Duo does not compare offline evaluation with live online experimentation (e.g., real-time A/B testing with users engaging with a live system), it provides a unique opportunity for researchers to evaluate any search clarification task using offline evaluations and compare it with online signals, which was not possible before.

In the future, we intend to propose new models for generating and asking for clarification panes that show optimum performance for both offline and online evaluations. We will also explore other features and aspects to enable us to establish a relationship between online and offline evaluations using MIMICS-Duo, including the exploration of evaluation metrics beyond P@1 and MRR for the clarification pane re-ranking task.

ACKNOWLEDGMENTS

This research was supported in part by the Australian Research Council (DP180102687) and in part by the Center for Intelligent Information Retrieval. Any opinions, findings and conclusions or recommendations expressed in this material are those of the authors and do not necessarily reflect those of the sponsors.

REFERENCES

- Mohammad Aliannejadi, Julia Kiseleva, Aleksandr Chuklin, Jeff Dalton, and Mikhail Burtsev. 2020. ConvAl3: Generating Clarifying Questions for Open-Domain Dialogue Systems (ClariQ). arXiv preprint arXiv:2009.11352 (2020).
- [2] Mohammad Aliannejadi, Julia Kiseleva, Aleksandr Chuklin, Jeffrey Dalton, and Mikhail Burtsev. 2021. Building and evaluating open-domain dialogue corpora with clarifying questions. arXiv preprint arXiv:2109.05794 (2021).
- [3] Mohammad Aliannejadi, Hamed Zamani, Fabio Crestani, and W Bruce Croft. 2019. Asking clarifying questions in open-domain information-seeking conversations. In Proceedings of the 42nd international acm sigir conference on research and development in information retrieval. 475–484.
- [4] James E Allen, Curry I Guinn, and Eric Horvtz. 1999. Mixed-initiative interaction. IEEE Intelligent Systems and their Applications 14, 5 (1999), 14–23.

- [5] Joeran Beel, Marcel Genzmehr, Stefan Langer, Andreas Nürnberger, and Bela Gipp. 2013. A comparative analysis of offline and online evaluations and discussion of research paper recommender system evaluation. In Proceedings of the international workshop on reproducibility and replication in recommender systems evaluation.
- [6] Pavel Braslavski, Denis Savenkov, Eugene Agichtein, and Alina Dubatovka. 2017. What do you mean exactly? Analyzing clarification questions in CQA. In Proceedings of the 2017 Conference on Conference Human Information Interaction and Retrieval. 345–348.
- [7] Leo Breiman. 2001. Random forests. Machine learning 45, 1 (2001), 5–32.
- [8] Chris Burges, Tal Shaked, Erin Renshaw, Ari Lazier, Matt Deeds, Nicole Hamilton, and Greg Hullender. 2005. Learning to rank using gradient descent. In Proceedings of the 22nd international conference on Machine learning. 89–96.
- [9] Yang Trista Cao, Sudha Rao, and Hal Daumé III. 2019. Controlling the Specificity of Clarification Question Generation. In WNLP@ ACL. 53–56.
- [10] Kaustubh D Dhole. 2020. Resolving intent ambiguities by retrieving discriminative clarifying questions. arXiv preprint arXiv:2008.07559 (2020).
- [11] Michael D Ekstrand, F Maxwell Harper, Martijn C Willemsen, and Joseph A Konstan. 2014. User perception of differences in recommender algorithms. In Proceedings of the 8th ACM Conference on Recommender systems. 161–168.
- [12] Yoav Freund, Raj Iyer, Robert E Schapire, and Yoram Singer. 2003. An efficient boosting algorithm for combining preferences. *Journal of machine learning research* 4, Nov (2003), 933–969.
- [13] Jerome H Friedman. 2001. Greedy function approximation: a gradient boosting machine. Annals of statistics (2001), 1189–1232.
- [14] Florent Garcin, Boi Faltings, Olivier Donatsch, Ayar Alazzawi, Christophe Bruttin, and Amr Huber. 2014. Offline and online evaluation of news recommender systems at swissinfo. ch. In Proceedings of the 8th ACM Conference on Recommender systems. 169–176.
- [15] Helia Hashemi, Hamed Zamani, and W Bruce Croft. 2021. Learning Multiple Intent Representations for Search Queries. In Proceedings of the 30th ACM International Conference on Information & Knowledge Management. 669–679.
- [16] Joo-Kyung Kim, Guoyin Wang, Sungjin Lee, and Young-Bum Kim. 2021. Deciding Whether to Ask Clarifying Questions in Large-Scale Spoken Language Understanding. arXiv preprint arXiv:2109.12451 (2021).
- [17] Vaibhav Kumar et al. 2020. ClarQ: A large-scale and diverse dataset for Clarification Question Generation. arXiv preprint arXiv:2006.05986 (2020).
- [18] Vaibhav Kumar, Vikas Raunak, and Jamie Callan. 2020. Ranking Clarification Questions via Natural Language Inference. In Proceedings of the 29th ACM International Conference on Information & Knowledge Management. 2093–2096.
- [19] Yiqun Liu, Ye Chen, Jinhui Tang, Jiashen Sun, Min Zhang, Shaoping Ma, and Xuan Zhu. 2015. Different users, different opinions: Predicting search satisfaction with mouse movement information. In Proceedings of the 38th international ACM SIGIR conference on research and development in information retrieval. 493–502.
- [20] Tom Lotze, Stefan Klut, Mohammad Aliannejadi, and Evangelos Kanoulas. 2021. Ranking clarifying questions based on predicted user engagement. arXiv preprint arXiv:2103.06192 (2021).
- [21] Bodhisattwa Prasad Majumder, Sudha Rao, Michel Galley, and Julian McAuley. 2021. Ask what's missing and what's useful: Improving Clarification Question Generation using Global Knowledge. arXiv preprint arXiv:2104.06828 (2021).
- [22] Jiaxin Mao, Yiqun Liu, Ke Zhou, Jian-Yun Nie, Jingtao Song, Min Zhang, Shaoping Ma, Jiashen Sun, and Hengliang Luo. 2016. When does relevance mean usefulness and user satisfaction in web search?. In Proceedings of the 39th International ACM SIGIR conference on Research and Development in Information Retrieval. 463-472.
- [23] Julian McAuley, Christopher Targett, Qinfeng Shi, and Anton Van Den Hengel. 2015. Image-based recommendations on styles and substitutes. In Proceedings of the 38th international ACM SIGIR conference on research and development in information retrieval. 43–52.
- [24] Julian McAuley and Alex Yang. 2016. Addressing complex and subjective productrelated queries with customer reviews. In Proceedings of the 25th International Conference on World Wide Web. 625–635.

- [25] Wenjie Ou and Yue Lin. 2020. A Clarifying Question Selection System from NTES_ALONG in Convai3 Challenge. arXiv preprint arXiv:2010.14202 (2020).
- [26] Sudha Rao. 2017. Are you asking the right questions? Teaching Machines to Ask Clarification Questions. In Proceedings of ACL 2017, Student Research Workshop. 30–35.
- [27] Sudha Rao and Hal Daumé III. 2018. Learning to ask good questions: Ranking clarification questions using neural expected value of perfect information. arXiv preprint arXiv:1805.04655 (2018).
- [28] Sudha Rao and Hal Daumé III. 2019. Answer-based adversarial training for generating clarification questions. arXiv preprint arXiv:1904.02281 (2019).
- [29] Marco Rossetti, Fabio Stella, and Markus Zanker. 2016. Contrasting offline and online results when evaluating recommendation algorithms. In Proceedings of the 10th ACM conference on recommender systems. 31–34.
- [30] Ivan Sekulić, Mohammad Aliannejadi, and Fabio Crestani. 2021. User Engagement Prediction for Clarification in Search. arXiv preprint arXiv:2102.04163 (2021).
- [31] Svetlana Stoyanchev, Alex Liu, and Julia Hirschberg. 2014. Towards natural clarification questions in dialogue systems. In AISB symposium on questions, discourse and dialogue, Vol. 20.
- [32] Leila Tavakoli, Hamed Zamani, Falk Scholer, William Bruce Croft, and Mark Sanderson. 2021. Analyzing clarification in asynchronous information-seeking conversations. *Journal of the Association for Information Science and Technology* (2021).
- [33] Paul Tseng et al. 1988. Coordinate ascent for maximizing nondifferentiable concave functions. (1988).
- [34] Jian Wang and Wenjie Li. 2021. Template-guided Clarifying Question Generation for Web Search Clarification. In Proceedings of the 30th ACM International Conference on Information & Knowledge Management. 3468–3472.
- [35] Qiang Wu, Christopher JC Burges, Krysta M Svore, and Jianfeng Gao. 2010. Adapting boosting for information retrieval measures. Information Retrieval 13,

3 (2010), 254-270.

- [36] Jingjing Xu, Yuechen Wang, Duyu Tang, Nan Duan, Pengcheng Yang, Qi Zeng, Ming Zhou, and SUN Xu. 2019. Asking clarification questions in knowledgebased question answering. In Proceedings of the 2019 Conference on Empirical Methods in Natural Language Processing and the 9th International Joint Conference on Natural Language Processing (EMNLP-IJCNLP). 1618–1629.
- [37] Jeonghee Yi, Ye Chen, Jie Li, Swaraj Sett, and Tak W Yan. 2013. Predictive model performance: Offline and online evaluations. In Proceedings of the 19th ACM SIGKDD international conference on Knowledge discovery and data mining. 1294–1302.
- [38] Hamed Zamani, Susan Dumais, Nick Craswell, Paul Bennett, and Gord Lueck. 2020. Generating clarifying questions for information retrieval. In Proceedings of The Web Conference 2020. 418–428.
- [39] Hamed Zamani, Gord Lueck, Everest Chen, Rodolfo Quispe, Flint Luu, and Nick Craswell. 2020. Mimics: A large-scale data collection for search clarification. In Proceedings of the 29th ACM International Conference on Information & Knowledge Management. 3189–3196.
- [40] Hamed Zamani, Bhaskar Mitra, Everest Chen, Gord Lueck, Fernando Diaz, Paul N Bennett, Nick Craswell, and Susan T Dumais. 2020. Analyzing and Learning from User Interactions for Search Clarification. In Proceedings of the 43rd International ACM SIGIR Conference on Research and Development in Information Retrieval. 1181–1190.
- [41] Hamed Zamani, Johanne R Trippas, Jeff Dalton, and Filip Radlinski. 2022. Conversational Information Seeking. arXiv preprint arXiv:2201.08808 (2022).
- [42] Zhiling Zhang and Kenny Zhu. 2021. Diverse and Specific Clarification Question Generation with Keywords. In Proceedings of the Web Conference 2021. 3501–3511.
- [43] Hua Zheng, Dong Wang, Qi Zhang, Hang Li, and Tinghao Yang. 2010. Do clicks measure recommendation relevancy? an empirical user study. In Proceedings of the fourth ACM conference on Recommender systems. 249–252.